

DESIGN THINKING MINDSET / DESIGN PHASE / IDEATE

Ideate With 6-3-5 Brainwriting

A brainstorming technique that encourages to build on the ideas of others.

Why To Ideate With 6-3-5 Brainwriting

The "6-3-5 Brainwriting" technique helps a team generate a large number of ideas quickly by building on ideas shared in previous rounds.

The technique considers a team of 6 people writing 3 ideas in 5 minutes each round, resulting in 108 ideas after 6 rounds or 30 minutes. The method is attributed to Bernd Rohrbach.

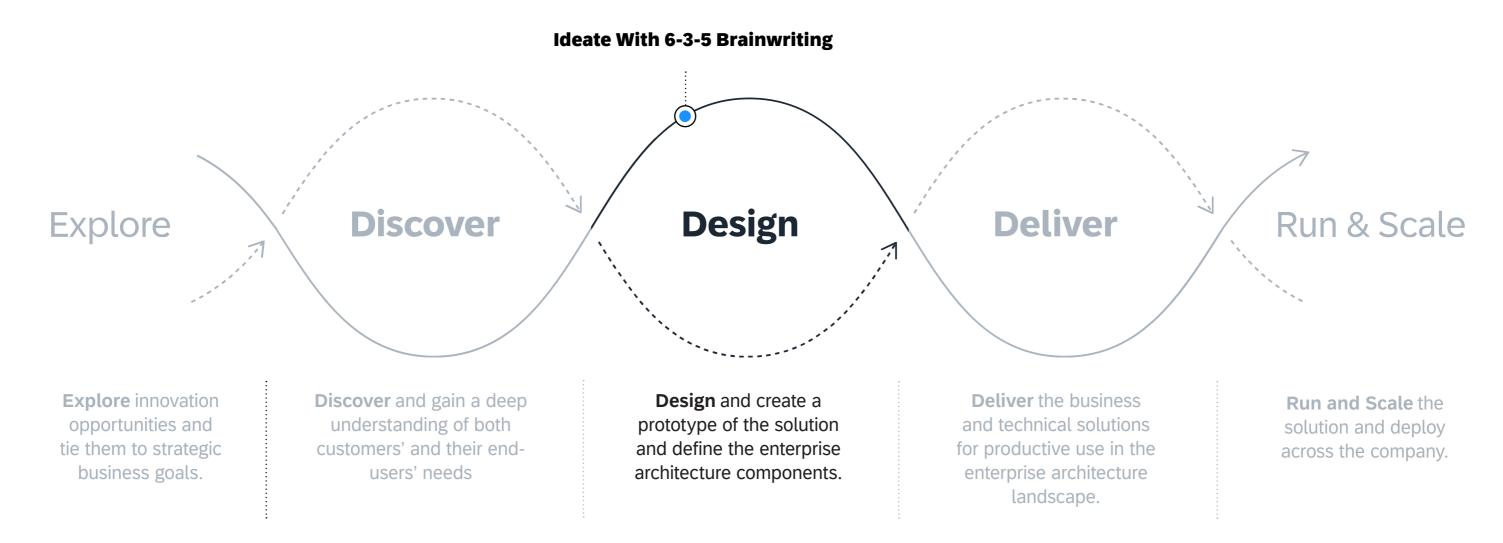
This technique encourages equal Participation from all team members, helping prevent louder voices from dominating the conversation.

When To

Ideate With 6-3-5 Brainwriting

Ideation techniques are used at the beginning of the Design phase to generate as many ideas as possible to solve the challenges identified during the Discover phase. A productive brainstorming session requires a **problem statement** (aka

"how might we question") used as the focus for the ideas. Several techniques can be combined in one ideation session.



Learn more about SAP's Human-Centered Approach to Innovation: https://apphaus.sap.com/approach



How To

Ideate With 6-3-5 Brainwriting



Duration **45 - 60 Minutes**



Participation **6 People**



Roles **Designers, Architects, End Users**



Use Input From

- Formulate a Problem Statement
- Define a Persona
- Map the User Experience Journey

Steps

- Keep the **problem statement** (aka "how might we" question) visible for all participants. All participants receive a sheet with the provided template.
- Participants have 5 minutes to write 3 ideas in the top 3 squares of the provided template to solve the selected problem.
- Each participant passes the sheet of paper to his or her left neighbour, and each team member generates the next 3 ideas inspired by the previous ideas on the paper.
- Repeat step 3 until every participant has written on all 6 sheets of paper.
- 5 Review all generated ideas and cluster them.
- 6 Vote for the ideas you'd like to develop further.

Expert Tips

If you are short on time, give 3 minutes instead of 5 for the first ideation round, but ensure you allocate sufficient time for reading the existing ideas.

Rather than writing ideas directly on the template, use square sticky notes on the designated areas. This will make clustering easier later.

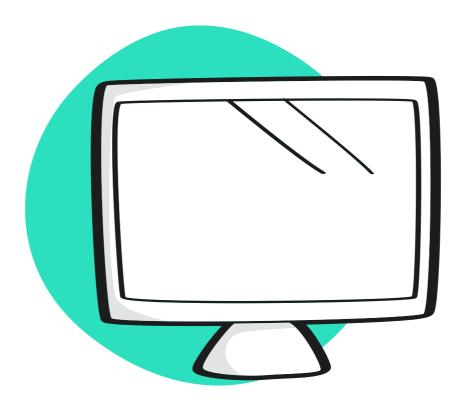


Example

6-3-5 Brainwriting

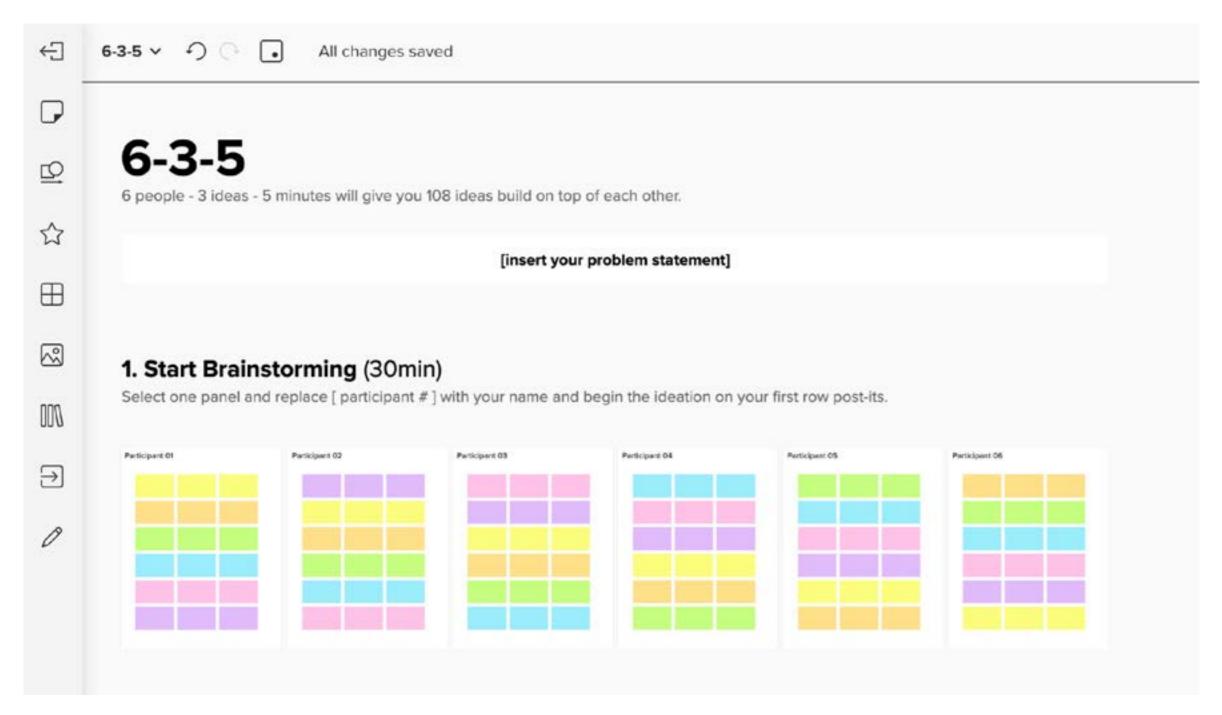






Virtual Collaboration Template

MURAL Template



Access the MURAL template*: https://app.mural.co/template/5c82d52d-7bfb-4edd-bc34-f35e0d983350/073de59f-7a75-4beb-ba71-6ced4746bc85

*Registration required

